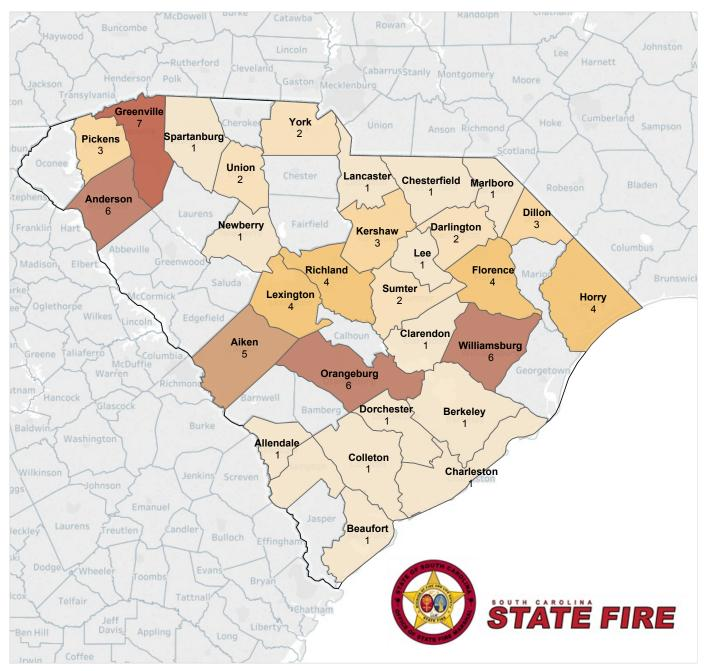
2016 Fire Fatality Summary Report

South Carolina Office of State Fire Marshal Community Loss Education and Response (CLEAR) Team

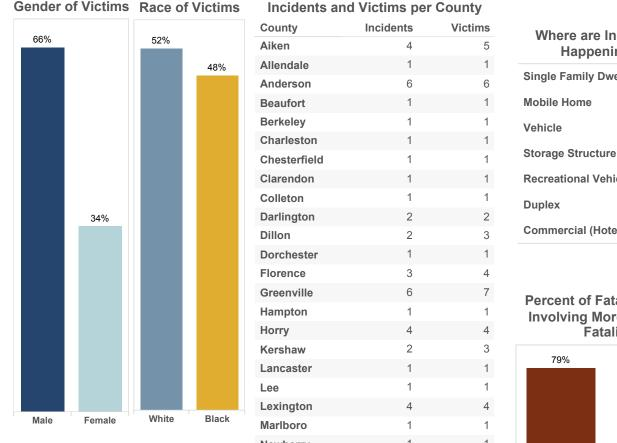


These report findings are made possible by the research efforts of the CLEAR Team. In some cases, the percentages may not add to 100% due to rounding. If you would like more information or outreach ideas based on the findings, please call SC State Fire (803) 896-9895.

This report version was updated on August 24, 2017.

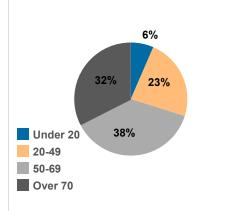
2016 Fire Fatality Victim Profile

In 2016, there were 77 deaths in 69 incidents. The victims of fatal fires were reported in 30 of 46 counties, with the most incidents happening in Anderson, Greenville, Orangeburg, and Williamsburg counties. Victims were mostly male, and 71 percent were older than the age of 50. Black victims and White victims were reported in nearly equal numbers. Most incidents had one victim, although no incidents this year had more than two victims. Victims were found in residences, specifically single family dwellings and mobile homes.



Gender of Victims Race of Victims



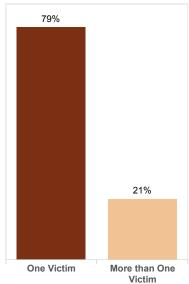




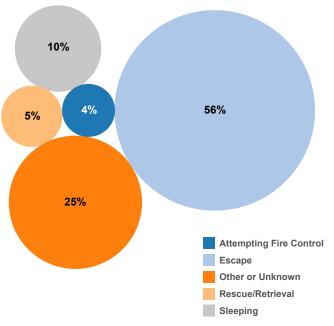
Where are Incidents Happening?

Single Family Dwelling	59%
Mobile Home	32%
Vehicle	6%
Storage Structure	1%
Recreational Vehicle	1%
Duplex	1%
Commercial (Hotel)	1%

Percent of Fatal Incidents Involving More than One Fatality

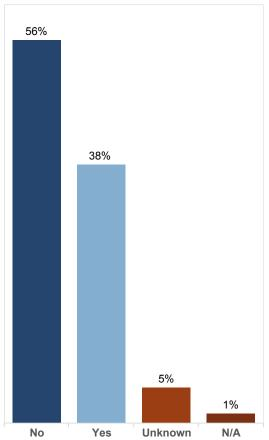


2016 Fire Fatality Victim Profile



Activity at the Time of Injury

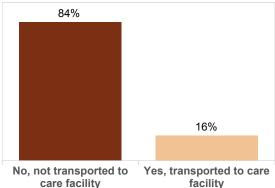
Did a Citizen Attempt a Rescue of the Victim?



Victims were generally found to be attempting escape when they were injured. In most cases, the victim was pronounced deceased at the fire scene. In 43 cases (38%), citizens attempted to rescue victims. Prior to fire department arrival. unsafe conditions did not allow for citizens to assist the victim in escaping.

Research into these cases showed 88 percent of victims had some factor that increased their risk of perishing in a fire, such as reduced awareness of the fire or inability to escape from the fire. The most common factors affecting awareness were smoking, being affected by alcohol, and a mobile disability.



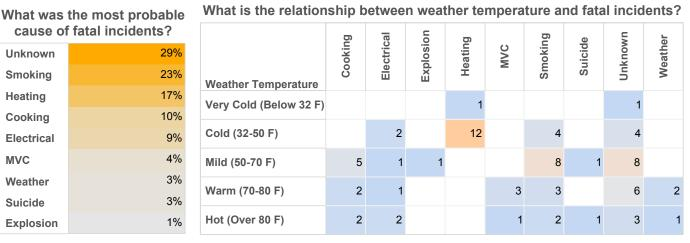


How Many Victims were Affected by

Smoking	30%
Alcohol	32%
Drug Use	13%
Cognitive Disability or	
Dementia	8%
Mental Illness	8%
A Mobile Disability	26%
Other Medical Issues	16%

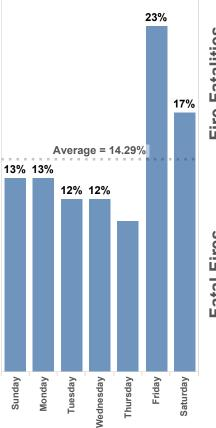
2016 Fatal Incidents Profile

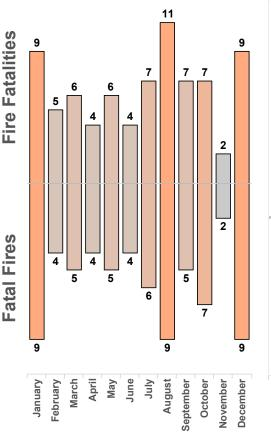
When cause could be determined, fatal incidents were most likely caused by improperly discarded smoking materials or malfunctioning or improperly-used space heaters. Heater-related deaths were more prevalent during cold weather days. Cooking and weather-related incidents happened in temperatures greater than 50 degrees Fahrenheit. Incidents occurred on all days of the week, with an above average amount on Friday and Saturday. Fatal incidents generally occurred during overnight hours, from 9 p.m. to 6 a.m., and in December and January.



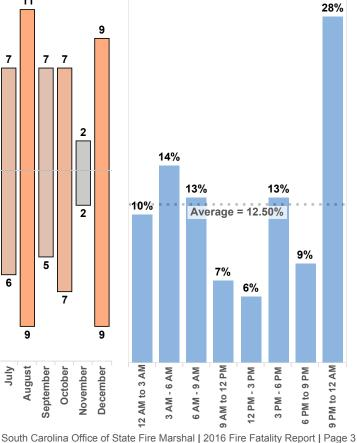
Which month did fatal incidents occur?

Which day of the week did fatal incidents occur?

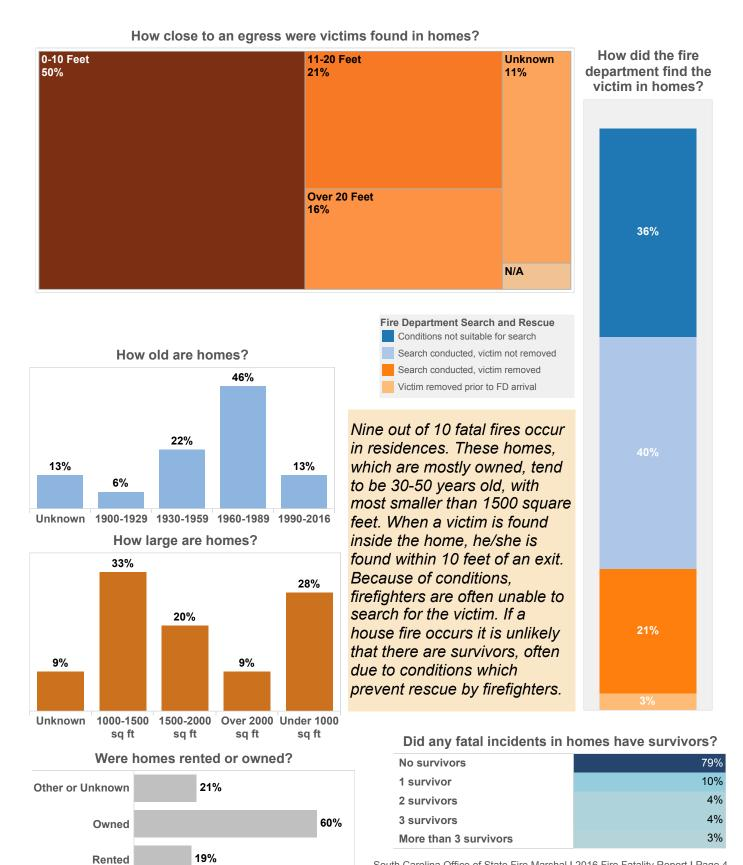




Which time did fatal incidents occur?



2016 Homes with Fatal Incidents Profile



2016 Detailed Fatality Information

Data contained in this report or on this site is collected, compiled, and reported for research and educational purposes only. The contents of any report or data herein is not intended to be used as a definitive conclusion related to a fire's origin and cause or a decedent's manner of death. Therefore, data contained in this report or on this site does not replace nor supersede investigative reports for origin and cause or manner of death.

Date of Incident	County	Occupancy	Age	Gender	Race
01/02/16	Greenville	Single Family Dwelling	51	Female	White
01/04/16	Orangeburg	Single Family Dwelling	45	Male	White
01/08/16	Richland	Single Family Dwelling	76	Female	Black
01/10/16	Darlington	Single Family Dwelling	30	Male	Black
01/19/16	Pickens	Single Family Dwelling	81	Female	White
01/19/16	Colleton	Single Family Dwelling	76	Male	Black
01/20/16	York	Single Family Dwelling	71	Male	White
01/20/16	Union	Single Family Dwelling	65	Male	Black
01/23/16	Williamsburg	Mobile Home	42	Male	Black

January

February

Date of Incident	County	Occupancy	Age	Gender	Race
02/07/16	Horry	Single Family Dwelling	77	Male	White
02/19/16	Spartanburg	Single Family Dwelling	69	Male	White
02/20/16	02/20/16 Florence Single Family Dwelling	64	Female	Black	
			84	Male	Black
02/28/16	Anderson	Single Family Dwelling	5	Female	White

March

Date of Incident	County	Occupancy	Age Gender		Race
03/01/16	Horry	Single Family Dwelling	38	Female	White
03/12/16	Greenville	Commercial (Hotel)	49	Male	White
03/19/16	Lexington	Single Family Dwelling	54	Female	White
03/20/16	Williamsburg	Single Family Dwelling	66	Female	White
			67	Male	White
03/22/16	Aiken	Duplex	76	Female	White

April

Date of Incident	County	Occupancy	Age	Gender	Race
04/03/16	Berkeley	Recreational Vehicle	51	Male	White
04/04/16	York	Mobile Home	48	Male	White
04/08/16	Beaufort	Storage Structure	71	Male	Black
04/29/16	Horry	Mobile Home	40	Male	White

Мау

Date of Incident	County	Occupancy	Age	Gender	Race
05/05/16	Anderson	Single Family Dwelling	48	Male	White
05/13/16	Hampton	Single Family Dwelling	86	Female	Black
05/22/16	Sumter	Mobile Home	52	Male	Black
05/24/16	Greenville	Single Family Dwelling	10	Male	Black
			11	Female	Black
05/28/16	Newberry	Mobile Home	48	Male	White

June

Date of Incident	County	Occupancy	Age	Gender	Race
06/10/16	Dorchester	Single Family Dwelling	68	Male	Black
06/18/16	Williamsburg	Mobile Home	66	Female	Black
06/22/16	Lexington	Vehicle	35	Male	White
06/22/16	Aiken	Single Family Dwelling	69	Male	Black

July

Date of Incident	County	Occupancy	Age	Gender	Race
07/05/16	Florence	Single Family Dwelling	92	Female	White
07/05/16	Richland	Single Family Dwelling	38	Female	White
07/16/16	Orangeburg	Single Family Dwelling	1	Male	Black
			77	Female	Black
07/27/16	Greenville	Single Family Dwelling	90	Male	Black
07/28/16	Clarendon	Single Family Dwelling	65	Female	Black
07/28/16	Orangeburg	Single Family Dwelling	40	Female	White

August

Date of Incident	County	Occupancy	Age	Gender	Race
08/05/16	Lexington	Single Family Dwelling	61	Male	White
08/05/16	Aiken	Single Family Dwelling	83	Female	White
08/08/16	Marlboro	Single Family Dwelling	44	Male	White
08/08/16	Anderson	Single Family Dwelling	91	Male	Black
08/15/16	Greenville	Single Family Dwelling	78	Male	Black
08/19/16	Orangeburg	Vehicle	48	Male	White
08/22/16	Dillon	Single Family Dwelling	60	Male	Black
			69	Male	Black
08/26/16	Pickens	Mobile Home	70	Female	White
			83	Female	White
08/26/16	Lancaster	Single Family Dwelling	54	Female	White

September

Date of Incident	County	Occupancy	Age	Gender	Race
09/01/16	Chesterfield	Mobile Home	36	Male	White
09/02/16	Florence	Single Family Dwelling	50	Male	Black
09/16/16	Aiken	Mobile Home	85	Female	Black
			86	Male	Black
09/24/16	Kershaw	Vehicle	27	Male	Black
			46	Male	Black
09/24/16	Orangeburg	Mobile Home	40	Male	Black

October

Date of Incident	County	Occupancy	Age Gender		Race
10/02/16	Charleston	Mobile Home	71	Male	Black
10/08/16	Anderson	Single Family Dwelling	75	Male	White
10/12/16	Anderson	Mobile Home	62	Female	White
10/12/16	Williamsburg	Mobile Home	69	Male	Black
10/13/16	Lee	Single Family Dwelling	75	Male	White
10/28/16	Sumter	Mobile Home	80	Male	Black
10/30/16	Lexington	Single Family Dwelling	63	Female	White

November

Date of Incident	County	Occupancy	Age	Gender	Race
11/09/16	Anderson	Single Family Dwelling	71	Female	White
11/28/16	Horry	Single Family Dwelling	51	Male	White

December

Date of Incident	County	Occupancy	Age	Gender	Race
12/02/16	Williamsburg	Mobile Home	61	Male	Black
12/06/16	Kershaw	Mobile Home	60	Male	White
12/09/16	Allendale	Mobile Home	60	Male	Black
12/10/16	Richland	Single Family Dwelling	51	Male	Black
12/11/16	Union	Single Family Dwelling	65	Male	White
12/12/16	Darlington	Mobile Home	60	Female	White
12/12/16	Dillon	Single Family Dwelling	55	Male	White
12/15/16	Greenville	Single Family Dwelling	3	Male	Black
12/22/16	Richland	Single Family Dwelling	84	Male	Black